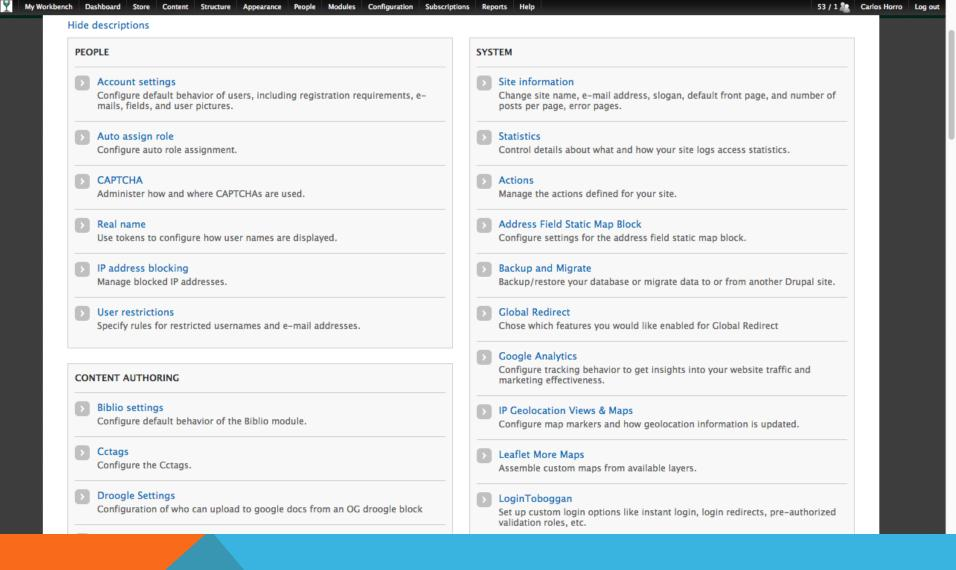
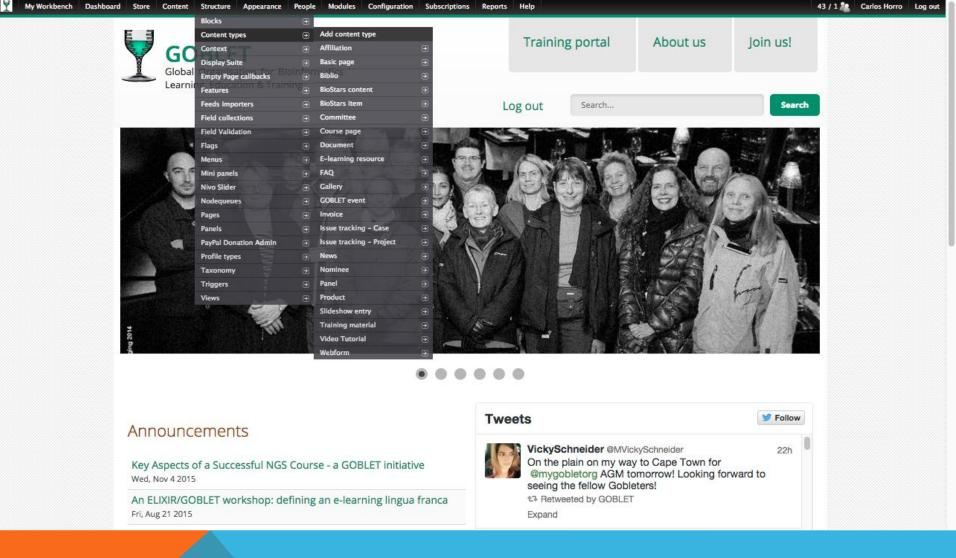
BACKERIORG



## **CONFIGURATION – ONLY A FRACTION...**



## **ALL CONTENT TYPES**

orkbenc	Dashboard	Store	Content	Structure	Appearance	reopie	Modules	Configuration	Subscriptions	Reports	неір		43 / 1	Carlos Horro	Ц
	Home » Administration » People » Permissions			ons	Add user						Developing				
						Permissio	ons		Roles			Permissions	Roles		
						Role exp	iration								



There is a security update available for your version of Drupal. To ensure the security of your server, you should update immediately! See the available updates page for more information and to install your missing updates.

Roles allow you to fine tune the security and administration of Drupal. A role defines a group of users that have certain privileges as defined on the permissions page. Examples of roles include: anonymous user, authenticated user, moderator, administrator and so on. In this area you will define the names and order of the roles on your site. It is recommended to order your roles from least permissive (anonymous user) to most permissive (administrator). To delete a role choose "edit role".

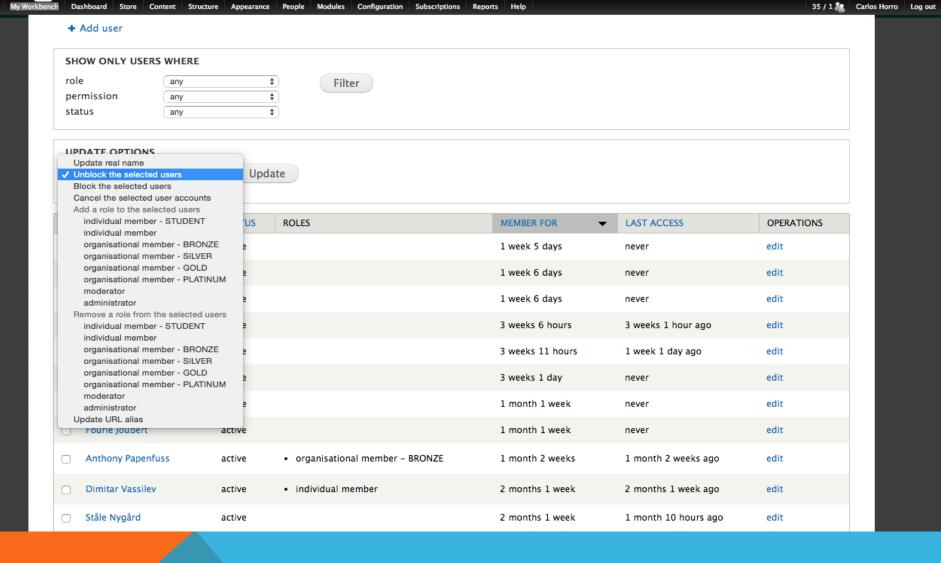
By default, Drupal comes with two user roles:

- Anonymous user: this role is used for users that don't have a user account or that are not authenticated.
- Authenticated user: this role is automatically granted to all logged in users.

Hide row weights

NAME	WEIGHT	OPERATIONS	
anonymous user (locked)	0		edit permissions
authenticated user (locked)	1		edit permissions
individual member – STUDENT	2	edit role	edit permissions
individual member	3	edit role	edit permissions
organisational member – BRONZE	4	edit role	edit permissions
organisational member – SILVER	5	edit role	edit permissions
organisational member – GOLD	6	edit role	edit permissions
organisational member – PLATINUM	7	edit role	edit permissions
moderator	8	edit role	edit permissions
administrator	9	edit role	edit permissions

## SYSTEM ROLES



## **USER MANAGEMENT**